**Physical properties of PET resins** 

#### 1. Intrinsic Viscosity (IV)

Intrinsic viscosity (IV) is a measure of polymer molecular weight, which in turn is a measure of the mechanical strength capability of the material. It is used by most PET producers to control their polymerization processes, to assist end users in the selection of polymers for specific applications and by converters to control their drying and injection molding processes. Generally, if an application requires high strength, a high IV is required whereas lower IV polymer is suitable for end uses where the strength of the container is not the critical factor or where it is desirable that degradation during extrusion is minimized.

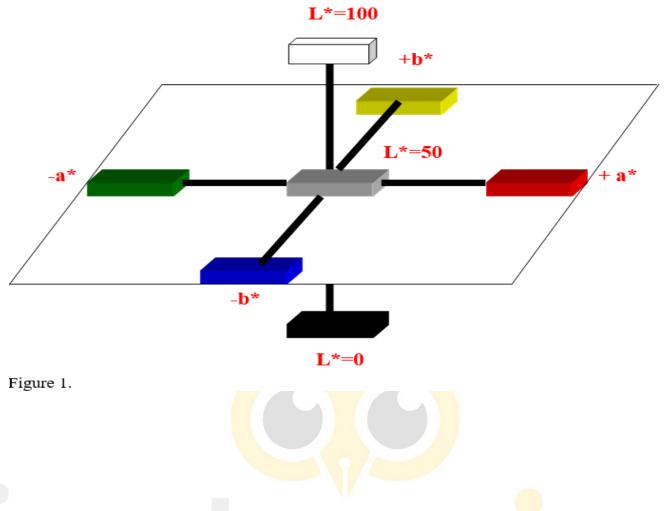
## 2. Color coordinates L\*, a\*, b\*

Color can be measured, in resin, preform and bottle, using appropriate color meters, according to CIE- Lab system. It can be analyzed in three coordinates L\*, a\*, b\*(figure 1.)

The color coordinate L \* measures lightness and varies from 100 for perfect white to zero for black. The color coordinate a\* measures redness when plus, gray when zero and greenness when minus. The color coordinate b\* is a measure of the yellowness (when in positive values) or the blueness (when in negative values), of the PET chips.

PET chips will start to have a slightly yellowish color if b\* exceeds the value of 3, and consequently the produced preform and bottle will be yellowish too.

PET chips are supplied with a guaranteed b\* value of less than 1.0. An increase in b\* value can be a sign of thermal or oxidative degradation during drying or melting.



### 3. Acetaldehyde

Acetaldehyde (AA) is formed by the thermal degradation of PET at the high temperatures that polymer experiences during melt process. It can also be formed during drying with extremely hot air. It is not formed in any other processing (e.g. stretch blow molding).

The AA concentration measured in the resin or the preform is the sum of the residual AA and the released AA under the analysis conditions applied to the sample (e.g. 60 min at 150 degC).By applying different time and temperature conditions, different values may be obtained. It is generally advisable to use more intense analysis conditions in order to get a result which is more representative for the total shelf life of the bottle and its content.

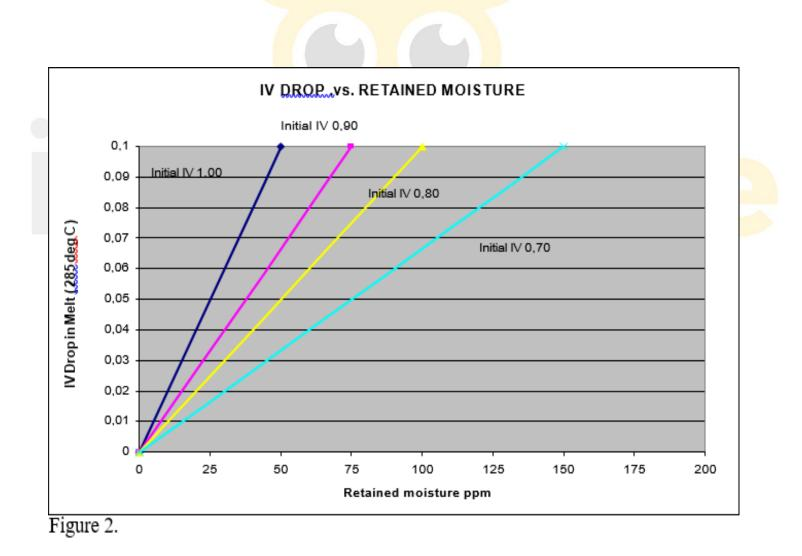
The levels of AA in a PET bottle do not constitute a health hazard. The only concern is modifying the taste, especially of neutral tasting product such as mineral water.

# 4. Moisture

PET is an inherently hydroscopic material .In PET the moisture is not only on the surface but diffuses slowly through the whole granule and is firmly held by molecular attraction. This moisture must be removed before processing the PET, during drying.

Any water present in the injection molding process will cause strong hydrolytic degradation of PET which result in a significant IV loss followed by a loss of process control and reductions in end - product properties (figure 2.).

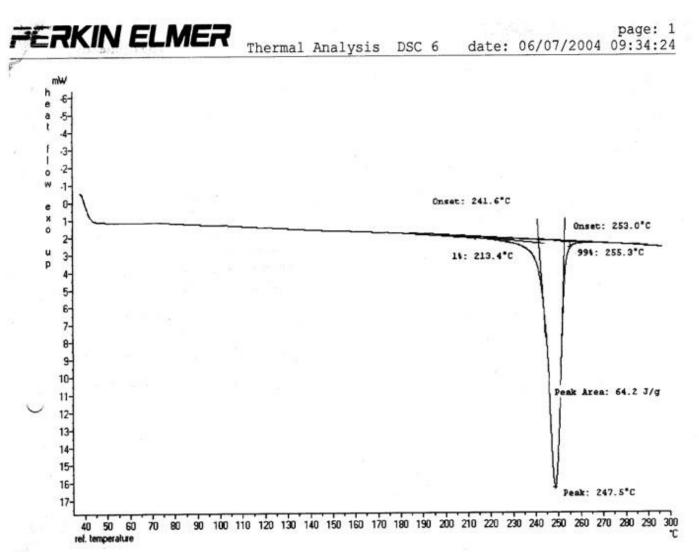
PET chips are supplied with a humidity content always less than 0.2% or 2000ppm. Suitable drying parameters must be applied in order to reduce it down to 50 ppm, prior to injection. They have to be the mildest possible in order to minimize thermal and oxidative degradation which increases acetaldehyde level, reduces molecular weight causing discoloration.



### 5. Melting behavior

Crystalline PET fusion, takes place not at specific temperature but over a range of temperatures .It exhibits peak temperatures where melting occurs at the highest rate.

PET chip, as it is determined by laboratory method, starts melting at around 215-220 deg C and completes melting at around 255 degC, presenting a peak temperature at 248 deg C (figure 10.). The most important is the chip-to chip melting behavior, which is extremely consistent, allowing the use of the lowest possible temperatures during injection molding.





## 6. Chemical resistance

PET resin presents an inherent resistant to chemical attack .There are ,however, certain chemicals which will attack PET , either chemically to cause loss of clarity, dissolution or physically by causing stress cracking. Below is a list of chemicals whose effect on PET has been evaluated. Chemical resistance data are for storage at room temperature of the substance in the physical state that is specified in the relevant column. When a percentage is indicated, it refers to the concentration of a solution in water, unless otherwise indicated.

The meaning of the symbols for chemical resistance is:

1 = PET exhibits good resistance to attack; chances of successful testing are verygood.

2 = PET has marginal resistance to attack; significant chance of container failure.

3 = PET exhibits poor resistance to attack; should not be considered for this application.

The below data reflect the information available to the PET producers. They should not be construed as implying a legal guarantee for specific properties of the products or for their suitability for a particular application.

	Physical state	PET
Substance	or concentration	producers
Acetic Acid	1 <mark>-1</mark> 0%	1
	10-40%	2
	> 40%	3
Acetic Anhydride	pure (liquid)	3
Acetone	pure (liquid)	3
Aliphatic Hydrocarbons	liquid	1
Allyl Alcohol	p <mark>ure</mark> (li <mark>qui</mark> d)	1
Ammonium Hydroxide	>10%	3
Amyl Acetate	pure (liquid)	2
Amyl Alcohol	pure (liquid)	2
Amyl Methyl Ketone	pure (liquid)	2
Aniline	pure (liquid)	3
Aqua Regia	liquid	3
Benzene	pure (liquid)	3
Benzyl Acetate	pure (liquid)	3
Benzyl Alcohol	pure (liquid)	3

Benzyl Benzoate	oure (liquid)	2
Bromine	oure (liquid)	3
Butane	oure (liquid)	1
Butyl Acetate	oure (liquid)	3
Butyl Alcohol	oure (liquid)	2
SUbotoboo	hysical state concentration	PET producers
Butyl Lactate	oure (liquid)	1
Butyl Stearate	oure (liquid)	1
Calcium Chloride	10%	1
Carbon Disulphide	oure (liquid)	1
Carbon Tetrachloride	oure (liquid)	1
Chlorobenzene	oure (liquid)	3
Chloroform	oure (liquid)	3
Chromic Acid	<mark>▲ 1-1</mark> 0%	1
	1 <mark>0-</mark> 40%	2
	<mark>&gt;</mark> 40%	3
Citric Acid	10%	1
Citronellol	oure (liquid) 🖊	1
Cyclohexane	oure (liquid)	1
Cyclohexanol	o <mark>ure</mark> (li <mark>qui</mark> d)	1
Cyclohexanone	oure (liquid)	3
Di (2 -Ethylhexyl) Phthalate	pure (liquid)	1
Diacetone Alcohol	oure (liquid)	1
1,2-Dibromoethane	oure (liquid)	3
Dibutyl Phthalate	oure (liquid)	1
Dibutyl Sebacate	oure (liquid)	1
o-Dichlorobenzene	oure (liquid)	3
1,2-Dichloroethane	oure (liquid)	3
Diethyl Ether	oure (liquid)	1
Diethylene Glycol	oure (liquid)	1
Diethylketone	oure (liquid)	3

Dimethyl Formamide	pure (liquid)	3
Dinonyl Phthalate	pure (liquid)	1
Dioctyl Phthalate	pure (liquid)	1
Dioxane	pure (liquid)	3
Dipentene	pure (liquid)	1
Ethanol	See Ethyl Alcohol	
2-Ethoxy Ethanol	pure (liquid)	1
Ethoxylated Alcohols	pure (liquid)	3
Substance	Physical state or concentration	PET producers
Ethyl Acetate	pure (liquid)	3
Ethyl Alcohol	1 - 100 <mark>%</mark>	1
Ethyl Benzene	pure (liquid)	2
Ethylene Glycol	pure (liquid)	1
Ethylene Oxide	pu <mark>re (</mark> liquid)	2
Eugenol	pu <mark>re (</mark> liquid)	3
Formaldehyde	40%	1
Formic Acid	5 - 30%	1
	90%	3
Furfuryl Alcohol	pure (liquid)	3
Geraniol	p <mark>ure</mark> (liquid)	1
Glycerol (Glycerine)	pure (liquid)	1
Heptane	pure (liquid)	1
Hexane	pure (liquid)	1
Hydrobromic Acid	50%	1
Hydrochloric Acid	10%	1
	concentrated	3
Hydrofluoric Acid	5%	1
	50%	3
Hydrogen Peroxide	3%	1
	30%	1
Isooctane	pure (liquid)	1

Isopropyl Alcohol	pure (liquid)	1	
Linalol	liquid	1	
Magnesium Chloride	aqueous	1	
Maleic Acid	50%	1	
2-Methoxy Ethanol	pure (liquid)	2	
Methyl Alcohol	pure (liquid)	1	
Methyl Cyclohexanol	pure (liquid)	1	
Methyl Ethyl Ketone	pure (liquid)	3	
Methyl Isobutyl Ketone	pure (liquid)	3	
Methyl Methacrylate	pure (liquid)	2	
Methyl Propyl Ketone	pure (liquid)	3	
Substance	Physical state	PET	
	or concentration	producers	
Methyl Salicylate	pure (liquid)	3	
Methylene Chloride	pur <mark>e (</mark> liquid)	3	
Nitric Acid	<mark>1-</mark> 10%	1	
	10-20%	2	
	> 20%	3	
Nitrobenzene	pure (liquid)	3	
n-Octane	pure (liquid)	1	
Oleic Acid	p <mark>ure</mark> (liquid)	1	
Oxalic Acid	aqueous	1	
Perchlorethylene	pure (liquid)	3	
Phenol	5%	3	
Phosphoric acid	1-10%	1	
	10-30%	2	
	> 30%	3	
Pinene	pure (liquid)	1	
Potassium Chloride	10%	1	
Potassium Dichromate	10%	1	
Potassium Hydroxide	1 - 10%	3	
Potassium Permanganate	10%	1	

Propionic Acid	pure (liquid)	3
Propyl Alcohol	pure (liquid)	1
Propylene Glycol	pure (liquid)	1
Sodium Acetate	40%	1
Sodium Bicarbonate	10%	1
Sodium Bisulfide	40%	1
Sodium Bisulphite	10%	1
Sodium Carbonate	1-20%	1
Sodium Chloride	10%	1
Sodium Hydroxide	1-30%	3
Sodium Hypochlorite	1-10%	1
Sulphuric Acid	1-30%	1
	<mark>&gt;</mark> 30%	3
Tetrachloroethylene	pu <mark>re</mark> (liquid)	1
Substance	Physical state	PET
	or concentration	producers
Tetrahydrofuran	pure (liquid)	3
Tetralin	pure (liquid)	
Toluene	pure (liquid)	1
1,1,1,-Trichloroethane	pure (liq <mark>uid</mark> )	3
Trichloroethyl Phosphate	pure (liquid)	1
Trichloroethylene	pu <mark>re (</mark> liq <mark>uid</mark> )	3
Triethanolamine	pu <mark>re (</mark> liq <mark>uid</mark> )	3
Triisopropanolamine	pure (liquid)	3
	urea/water/glycerol	
Urea	dispersion (1:1:1)	1
Xylene	pure (liquid)	1